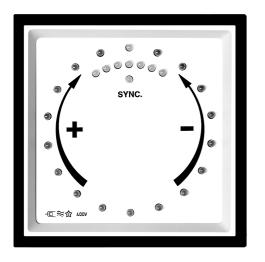
Check Synchroscopes SAQ 96



- Circular display of Dj phase difference
- Magnified display of phase angle $\Delta \phi = \pm 15^{\circ}$
- Microprocessor processing
- Standard 96 x 96 mm DIN casing

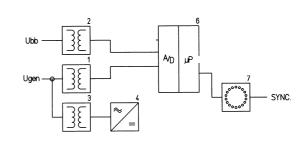
Description

SAQ 96 is a synchroscope. It is intended for measuring phase difference $\Delta \phi$ between a bus-bar and a generator. A display consist LEDs of a circle for a display of phase difference. A magnifier which magnifies the measurement resolution is added within a synchronisation range ±15°el.

Description of operating

A sampling method of input voltages of generator U_{gen} and bus-bar U_{bb} with A/D converter in the microprocessor (6) is used in the instrument. Input voltages are electrically isolated via input transformers (1, 2). The microprocessor (6) controls complete operation of the synchroscope. It calculates rms values from samples of input voltages from the A/D converter and determines Dj phase difference between the generator and the bus-bar. Phase difference is indicated with a corresponding LED in a circular display (7). The synchroscope is supplied via transformer (3) and rectifier (4) from bus-bar.

- 1. Input bus-bar transformer U_{bb}
- 2. Input generator transformer U_{gen}
- 3. Power supply transformer
- 4. Rectifier
- 6. Microprocessor
- 7. Circular display



Display

The instrument is equipped with a circular display of phase angle which consists of 18 LEDs. Momentary phase difference is displayed by LED. Within synchronisation range (Dj = 0°, between -15°el. and +15°el.) resolution is increased to 5°el. If difference of frequency between input voltages exceeds 3 Hz, three LEDs above FAST ($f_{gen} > f_{bb}$) or SLOW ($f_{gen} < f_{bb}$) inscription are alternately lit. Green LED is lit when synchronisation conditions are met.

Technische Daten Input voltage

Nominal voltage U_n. 57, 100, 230, 400 V Voltage range. U_n ±20% Frequency range. 45...65 Hz Self consumption (bus-bar). < 4 VA Overload. continually 1.2 U_nshort 2 U_n, 3s

Measuring part

Resolution of phase difference display: 20° el. Magnifier rage: $\pm 15^{\circ}$ el. Magnifier resolution: 5° el. Accuracy at Dj = 0: $\pm 3^{\circ}$ el.

Design

Case: poli arbonate, in compliance with UL 94 V0 Protection: IP52 for case, IP00 for terminals Safety: in compliance with EN61010

400 V: Installation category II, pollution degree 2 300 V: Installation category III, pollution degree 2 Weight: 0,5 kg



LED SYNCHRONOSKOP SAQ 96

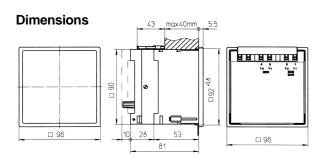
Ambient conditions

Temperature

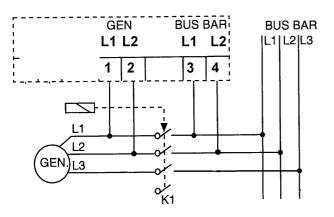
Reference range of operation 0...50°CNominal range of operation -10...55°CStoring:-40...70°CHumidity:bis 95% (ohne Betauung)

Connection terminals

Klemmen: 4mm² (Einzelader) 2,5mm² (Feindrähtig)



Connection



Data for ordering - exsample:

Type - nominal voltage SAQ96, 400V

